Code Enforcement Disaster Assistance Response Program

New York State Department of State
Division of Code Enforcement and Administration
Eric Bradshaw
Disaster Response Coordinator
Emergency Management Unit

Eric.Bradshaw@dos.ny.gov

History

- 1998 Arcade (Wyoming County)
 - Code Enforcement Officials unofficially assist following a flood event
- 2003 Department of State launches official program
- 2006 Program is suspended
- 2011 Code Enforcement Officials are organized and deployed following Hurricane Irene/Tropical Storm Lee
 - Division of Code Enforcement and Administration (DCEA) begins to formalize a disaster response program
- 2012 Code Enforcement Officials are organized and deployed following Hurricane Sandy
- 2013 Program to be launched officially

NYS DCEA Emergency Management Unit

- The Department of State has established an Emergency Management Unit within the DCEA
 - Coordinates the Code Enforcement Disaster Assistance Response program
 - Code Enforcement Officials
 - Code Compliance Technicians
 - Architects
 - Engineers
 - Trained to respond and conduct rapid evaluations
 - Provides equipment and forms
 - Is part of the NYS Incident Management System

DCEA Emergency Management Unit

- Created in March 2012
- Mission Statement
 - Provide communities with timely, appropriate post-disaster assistance
 - Part of a Statewide coordinated effort
 - Division of Homeland Security
 - Office of Emergency Management
 - In accordance with Executive Law Article 2 B

- Create Emergency Management Guidelines
- Identify Department of State staff to assist in
 - NYS State Emergency Operations Center
 - CEDAR Command Center
 - CEDAR Field Operations
- Develop Training Programs
 - Introduction to Emergency Management for the Code Official
 - CEDAR Certification
 - Emergency Managers
 - Local Municipal Leaders
 - Recertification inservices
 - Drills and training

- Institute CEDAR Team Member application process
 - Create web page
 - Application process
 - Requirements
 - NYS Certification
 - Code Enforcement Official
 - Code Compliance Technician
 - Registered Design Professional
 - ICS 700
 - ICS 100
 - Employer commitment statement

- Identify equipment needs
 - Personal protective equipment
 - Hard hats, hand sanitizer, dust masks, etc
 - Protective outwear
 - Vest with CEDAR identification
 - Identification
 - Personal
 - Vehicle
 - Communications
 - Additional equipment

- Assist Counties establish a Code Enforcement "Mutual Aid" system
- Develop working relationships with State Agencies
- Establish a Disaster Response Network
 - New York City Building Department
 - Private sector organizations
 - Outside New York State
 - EMAC
- Represent DCEA in all emergency management activities

- CEDAR's Initial Disaster Response (IDR)
 - Provide staffing for the NYS Emergency Operations Center
 - Activate CEDAR Command Center
 - Deploy CEDAR Teams to affected areas
 - Perform rapid post-disaster building damage evaluations
 - Document areas of damage
 - Provide documentation for State and Federal aid

- Develop Long Term Disaster Response (LTDR)
 - Provide a unified method of access to resources
 - Within Department of State
 - Other State Agencies
 - Private partners
 - Support efforts to rebuild disaster-affected communities

CEDAR Team certification training

- Prerequisites:
 - State Certified:
 - Code Enforcement Official
 - Code Compliance Technician
 - Registered Design Professionals
 - Individuals meeting DOS criteria
 - Completed ICS 700 and ICS 100
 - Provide employer release form
 - Complete certification course
 - Pass exam

Team Expectations

- Respond to requests for assistance
- Be assigned to assist in different tasks
- Participate in drills and trainings
- Participate in debriefings
- Assist with equipment PM
- Assist the County Emergency Managers
 - Local "mutual aid" programs



CEDAR Teams

- Teams will be assigned by County
- Activity for each team will be coordinated with County Emergency Manager



NEW YORK



Deployment Procedure

- "I AM RESPONDING"
- System is web based
- Accessible from anywhere
 - PC, laptop, smart phone
- Uses both email and cell phone
 - Simultaneous messages
 - Groups
 - Team
 - Function
 - Deployed
- Two way communication



DCEA CEDAR Functions

Evaluation Team Leader

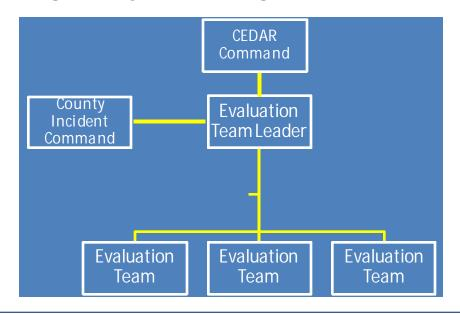
Building Evaluation Team

Operations Support

DCEA Agency Liaison

Evaluation Team Leader

- Reports to CEDAR Command Center
- Assigned to Operations Center in affected area
- Supervises Building Evaluation Teams
- Works with County Emergency Management



Building Evaluation Team

- Reports to Evaluation Team Leader
- Assigned to Operations Center in affected area
- Conducts building evaluations



Operations Support

- Assigned to Operations Center
- Reports to Evaluation Team Leader
- Assists with day to day activities in the Ops

Center

- Data collection
- Communication



DCEA Agency Liaison

- Assigned to the State Emergency Operations Center
- Reports to the CEDAR Command Center
- Handles communications between NYS EOC and CEDAR
 - Requests for assistance from Counties
 - Updates on missions underway
 - Close out missions
 - Request support for CEDAR Teams

CEDAR Team Request

- 1. A disaster occurs
- 2. Local Code Enforcement Official requests assistance through County Emergency Manager
- 3. County Emergency Manager sends request to the State EOC (Watch Center)
 - Extent of damage
 - Contact person
 - Location of local EOC
- 4. State EOC passes request to DCEA DRC

CEDAR Team Request cont.

- 5. DCEA DRC contacts requesting representative
 - Discuss extent of damage
 - Requests copy of local disaster declaration
 - Contacts DCEA Regional Representative
 - DCEA Regional Representative
 - Travels to location
 - Meets with local Officials
 - Assists with determining the level of CEDAR response needed

- Level 1 Code Enforcement Officials from the immediate area will be utilized
- Level 2 CEDAR responders from other Counties
- Level 3 CEDAR responders and State assets
- Level 4 State assets only
- Level 5 EMAC request

The response can be expanded/reduced as the event changes

- Level 1 Code Enforcement Officials from the immediate area will be utilized
 - Each County is encouraged to establish a mutual aid program for Code Enforcement
 - May or may not requires Local Disaster Declaration
 - CEDAR provides equipment and forms
 - Technical assistance only
 - Local response CEDAR not activated

- Level 2 CEDAR responders from other Counties
 - Requires a State Disaster Declaration
 - CEDAR program implemented
 - Evaluation Team Leaders are deployed
 - Staging Area
 - Operations Area
 - Housing
 - CEDAR Team members are polled for availability
 - List compiled
 - CEDAR Team members deployed

- Level 3 CEDAR responders and State assets
 - Requires a State Disaster Declaration
 - Evaluation Team Leaders are deployed
 - CEDAR Team members are polled for availability
 - List compiled
 - CEDAR Team members deployed
 - State assets are requested through the NYS EOC
 - Polled for availability
 - Deployed based on location

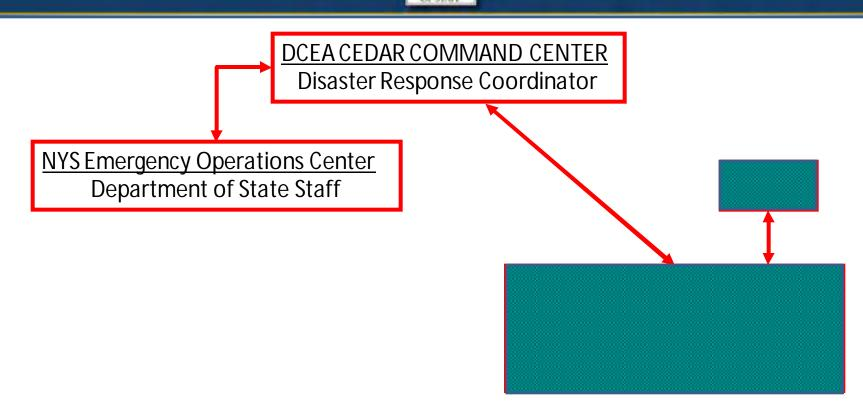
- Level 4 State assets only
 - Requires a State Disaster Declaration
 - Request is made through NYS EOC
 - State Agencies are polled for availability
 - Staff are deployed to affected area

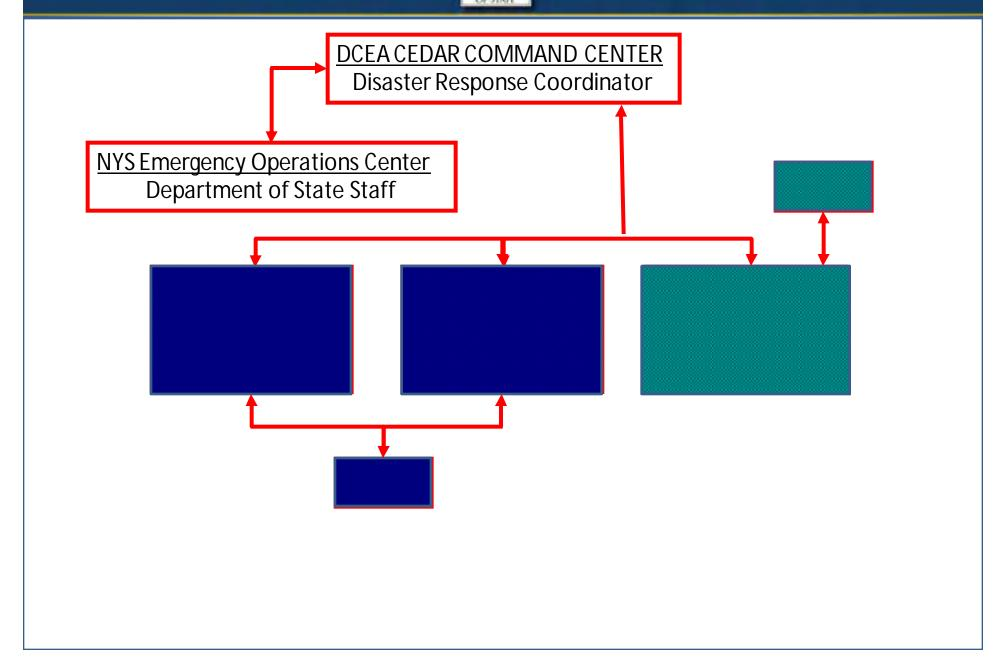
- Level 5 EMAC request
 - Request for out of State assistance
 - Request made through NYS EOC
- Emergency Management Assistance Compact
 - congressionally ratified interstate mutual aid agreement that makes resource sharing among member states efficient and effective

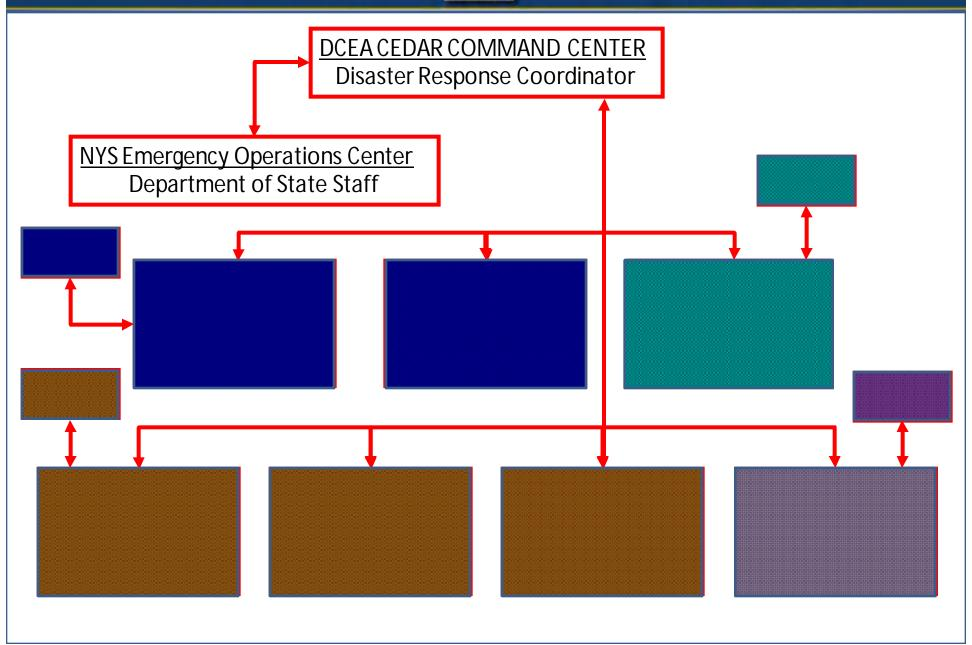


Remember, When Requesting Assistance Done through the County Emergency Manager









Conduct Rapid Evaluations

Identify the level of damage



- ATC 45 standard
 - Inspected
 - Restricted
 - Unsafe
- Based on the amount of damage
- 15 20 minutes per building
- Provides valuable information on extent of damage
 - Used in subsequent phases of the "disaster cycle"

		CTED
I	LAWFUL OCCUPA	NCY PERMITTED
	This structure has been inspected (as	Date
	indicated below) and no apparent structural hazard has been found.	Time
L	Inspected Exterior Only	tion: Aftershocks since inspection increase damage and risk.)
RESTRI	CTED USE	facility was inspected under gency conditions for:
Caution: This structure has been inspected and found to be damaged as described below:	Date	(Jurisdiction)
	Time	ctor ID / Agency
	(Caution: Aftershocks since inspection	n
Brief entry allowed for access to contents:	DO NOT ENTE	R OR OCCUPY
Brief entry allowed for access to contents: Other restrictions: Facility name and address:	THIS PLACARD IS NOT This structure has been inspected, found to be seriously damaged and is unsafe to occupy, as described below:	R OR OCCUPY A DEMOLITION ORDER) Date
Other restrictions:	DO NOT ENTE (THIS PLACARD IS NOT This structure has been inspected, found to be seriously damaged and is unsafe to occupy, as described below:	R OR OCCUPY A DEMOLITION ORDER)
Other restrictions: Facility name and address: Do Not Remov	THIS PLACARD IS NOT This structure has been inspected, found to be seriously damaged and is unsafe to occupy, as described below:	R OR OCCUPY A DEMOLITION ORDER) Date Time This facility was inspected under emergency conditions for:
Other restrictions: Facility name and address: Do Not Remov	ONOT ENTE (THIS PLACARD IS NOT This structure has been inspected, found to be seriously damaged and is unsafe to occupy, as described below. Do not enter, except as specifically authorized in writing by jurisdiction.	R OR OCCUPY A DEMOLITION ORDER) Date Time This facility was inspected under emergency conditions for: (Jurisdiction) Inspector ID / Agency

NEW YORK STATE ANDREW M. CUOMO, GOVERNOR



DEPARTMENT OF STATE CESAR A PERALES, SECRETARY OF STATE

Inspection			
Inspector ID:	Inspection date:		
Affiliation:	Inspection time: AM PM		
Areas inspected: Exterior only Exterior and interior			
Building Description	Type of Building		
Building name:	── ☐ Mid-rise or high-rise ☐ Pre-fabricated		
Address:	Low-rise multi-family		
Building contact/phone:	Primary Occupancy		
Number of stories:	□ Dwelling □ Commercial □ Government □ Other residential □ Offices □ Historic		
"Footprint area" (square feet):	Public assembly Industrial School		
Number of residential units:	— Emergency services Other:		
Evaluation			
Investigate the building for the conditions below and che			
	inor/None Moderate Severe (excluding contents)		
Collapse, partial collapse, or building off foundation Building significantly out of plumb or in danger			
Damage to primary structural members, racking of walls	1 to < 10%		
Falling hazard due to nonstructural damage	□ □ □ □ 10 to < 30% □ □ □ □ □ 30 to < 70%		
Geotechnical hazard, scour, erosion, slope failure, etc. Electrical lines / fixtures submerged / leaning trees	☐ ☐ ☐ ☐ 70 to < 100%		
Other (specify)			
☐ See back of form for further comments.			
Posting	4 4 2		
	gment. Severe conditions endangering the overall building are erall Moderate conditions may allow a Restricted Use posting.		
Choose a posting based on the evaluation and team judg grounds for an Unsafe posting. Localized Severe and over			
Choose a posting based on the evaluation and team judg grounds for an Unsafe posting. Localized Severe and over	erall Moderate conditions may allow a Restricted Use posting. ED USE (Yellow placard) UNSAFE (Red placard)		
Choose a posting based on the evaluation and team judg grounds for an Unsafe posting. Localized Severe and ove INSPECTED (Green placard)	erall Moderate conditions may allow a Restricted Use posting. ED USE (Yellow placard) UNSAFE (Red placard)		
Choose a posting based on the evaluation and team judg grounds for an Unsafe posting. Localized Severe and ove INSPECTED (Green placard)	erall Moderate conditions may allow a Restricted Use posting. ED USE (Yellow placard) UNSAFE (Red placard)		
Choose a posting based on the evaluation and team judg grounds for an Unsafe posting. Localized Severe and ove INSPECTED (Green placard) RESTRICTI Record any use and entry restrictions exactly as written on Number of residential units vacated: Further Actions Check the boxes below only if furthe	erall Moderate conditions may allow a Restricted Use posting. ED USE (Yellow placard) UNSAFE (Red placard) placard:		
Choose a posting based on the evaluation and team judg grounds for an Unsafe posting. Localized Severe and ove INSPECTED (Green placard) RESTRICTI Record any use and entry restrictions exactly as written on Number of residential units vacated:	erall Moderate conditions may allow a Restricted Use posting. ED USE (Yellow placard) UNSAFE (Red placard) placard:		
Choose a posting based on the evaluation and team judg grounds for an Unsafe posting. Localized Severe and ove INSPECTED (Green placard) RESTRICTI Record any use and entry restrictions exactly as written on Number of residential units vacated: Further Actions Check the boxes below only if furthe	erall Moderate conditions may allow a Restricted Use posting. ED USE (Yellow placard) UNSAFE (Red placard) placard: r actions are needed.		
Choose a posting based on the evaluation and team judg grounds for an Unsafe posting. Localized Severe and over INSPECTED (Green placard) RESTRICTI Record any use and entry restrictions exactly as written on Number of residential units vacated: Further Actions Check the boxes below only if furthe Barricades needed in the following areas:	erall Moderate conditions may allow a Restricted Use posting. ED USE (Yellow placard) UNSAFE (Red placard) placard: r actions are needed.		
Choose a posting based on the evaluation and team judg grounds for an Unsafe posting. Localized Severe and over INSPECTED (Green placard) RESTRICTI Record any use and entry restrictions exactly as written on Number of residential units vacated: Further Actions Check the boxes below only if furthe Barricades needed in the following areas: Detailed Evaluation recommended: Structure Substantial Damage determination recommended	erall Moderate conditions may allow a Restricted Use posting. ED USE (Yellow placard) UNSAFE (Red placard) placard: r actions are needed.		

or offer this form for sale or license; and (2) no material gain or financial profit is to be made from any sale or license of this form. Placards may be used without restrictions for their intended use as building postings. All rights not specifically granted to Licensee are herein reserved by ATC.

